Coherent Probing of Excited Quantum Dot States in an Interferometer

Martin Sigrist, ¹ Thomas Ihn, ¹ Klaus Ensslin, ¹ Matthias Reinwald, ² and Werner Wegscheider ²

¹ Solid State Physics Laboratory, ETH Zürich, 8093 Zürich, Switzerland ² Institut für experimentelle und angewandte Physik, Universität Regensburg, Germany (Received 30 August 2006; published 18 January 2007)

Measurements of elastic and inelastic cotunneling currents are presented on a two-terminal Aharonov-Bohm interferometer with a Coulomb-blockaded quantum dot embedded in each arm. Coherent current contributions, even in a magnetic field, are found in the nonlinear regime of inelastic cotunneling at a finite-bias voltage. The phase of the Aharonov-Bohm oscillations in the current exhibits phase jumps of π at the onsets of inelastic processes. We suggest that additional coherent elastic processes occur via the excited state. Our measurement technique allows the detection of such processes on a background of other inelastic current contributions and contains qualitative information about the ratio of transport and inelastic relaxation rates.

DOI: 10.1103/PhysRevLett.98.036805

Quantum coherence and inelastic processes are valuable concepts for the understanding of quantum systems and the limitations for their manipulation. These topics can be studied by embedding semiconductor quantum dots (QDs) [1] in interfering paths of electronic Aharonov-Bohm (AB) interferometers [2]. If an electron traverses the N-electron dot elastically, but nonresonantly via an $N \pm 1$ -electron virtual state (cotunneling [3]), the resulting current still has a coherent contribution [4]. At finite-bias voltages inelastic processes are possible [5–7] in which the tunneling electron loses energy by exciting the QD. These processes lead to incoherent contributions if the QD excitation allows which-path detection in the interferometer.

In previous work [4] we have demonstrated that particular spatially selected interference paths involving inelastic processes do not impair coherence if they do not allow which-path detection. Here we present results in a setting where the spatial arrangement of paths and inelastic processes allows which-path detection in principle, but decoherence is inefficient as a result of a particular ratio of transport and inelastic relaxation rates. We observe coherent contributions to the current at and beyond the onset of inelastic cotunneling. We show that the corresponding AB oscillations exhibit a phase change of π at the bias voltage of the inelastic onset in most cases. An explanation of this finding requires the consideration of additional coherent elastic cotunneling processes through the involved excited state. The experiments demonstrate the possibility of probing excited states and elastic cotunneling processes through them via the coherent current contribution in the nonlinear bias regime.

The sample shown in Fig. 1(a) is based on a Ga[Al]As heterostructure with a two-dimensional electron gas (2DEG) 34 nm below the surface. It was fabricated by multiple-layer local oxidation with a scanning force microscope [8]: the 2DEG is depleted below the oxide lines written on the GaAs surface [bright lines in Fig. 1(a)] thus defining the ring interferometer. A Ti film evaporated

on top is cut by local oxidation [faint lines in Fig. 1(a)] into mutually isolated top gates.

PACS numbers: 73.63.Kv, 03.65.-w, 73.23.Hk, 73.40.Gk

A QD is embedded in each arm of the resulting AB interferometer as indicated by the dots in Fig. 1(a). Direct tunneling between the two dots is suppressed by applying a negative voltage between the 2DEG and the metallic top gate, in contrast to previous experiments [4]. In-plane gates pg1 and pg2 are used as plunger gates for dot 1 and 2, respectively. Topologically the sample is similar to those of Refs. [9,10]. More details about the sample are found in

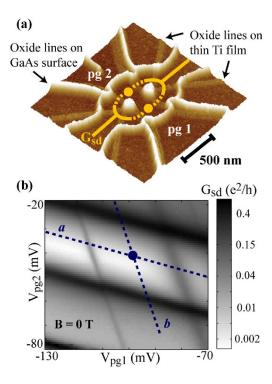


FIG. 1 (color online). (a) SFM micrograph of the structure (details in the main text). (b) $G_{\rm sd}$ as a function of $V_{\rm pg1}$ and $V_{\rm pg2}$ representing the charge stability diagram of the two QDs. The finite-bias measurements in Fig. 2 were taken along the dashed lines.

Ref. [4]. The source-drain two-terminal differential conductance, $G_{\rm sd} = \partial I/\partial V_{\rm sd}$, was measured as indicated in Fig. 1(a) with low-frequency lock-in techniques at 120 mK electronic temperature.

With the dots strongly coupled to the ring (open regime) and applying a magnetic field, B, normal to the 2DEG plane, we observe a periodically modulated conductance with an AB period of 22 mT, consistent with one magnetic flux quantum $\phi_0 = h/e$ penetrating the area enclosed by the paths indicated in Fig. 1(a).

The conductance $G_{\rm sd}$ of the system in the Coulomb-blockade regime of the dots is plotted as a function of $V_{\rm pg1}$ and $V_{\rm pg2}$ in Fig. 1(b). The two families of parallel dark lines differing in slope are conductance resonances of dot 1 and dot 2. There is no apparent avoided crossing between resonances due to the absence of tunnel coupling and an interdot/intradot capacitance ratio of less than 1/20. From the resonance heights we estimate that the coupling of dot 2 to the leads is stronger by more than 1 order of magnitude than that of dot 1. This regime differs completely from the experiments in Ref. [4], because direct tunneling between the dots is absent and their coupling to the ring is much stronger.

Along the dashed lines a and b in Fig. 1(b) we measured $G_{\rm sd}(V_{\rm sd})$. Along line a the electron number changes in dot 1 while it is constant in dot 2, an vice versa along line b. The corresponding Coulomb-blockade diamonds shown in Fig. 2 give a charging energy of about 0.7 meV and single-particle level spacings of about 0.1 meV.

The cotunneling current observed at the intersection of lines a and b in Fig. 1(b) can be seen in Fig. 2. It shows $V_{\rm sd}$ thresholds for inelastic cotunneling in one of the two QDs. In Fig. 2(a) we observe a superposition of Coulomb diamonds and an inelastic cotunneling onset at about $|V_{\rm sd}^{\rm dc}|=0.1$ meV (black arrows). It persists when the electron number in dot 1 is changed. The same onset, but now observed along trace b, is seen only in the central diamond; i.e., it depends on the electron number in dot 2 [Fig. 2(b)]. The reason for this behavior is that the inelastic cotunneling process occurs via an excited state in dot 2 beyond the bias threshold and it is unrelated to the level spectrum of dot 1.

The inelastic cotunneling onset connects to excited state resonances outside the Coulomb-blockaded region [white arrows in Fig. 2(b)]. However, only resonances with positive slope are observed and the corresponding resonances with negative slopes are missing, indicating asymmetric tunnel coupling. We have therefore fine-tuned the tunnel barriers in order to reach a $G_{\rm sd}$ trace as symmetric as possible in $V_{\rm sd}$ [Fig. 4(a)].

Measurements of the AB effect in a magnetic field allow the detection of phase-coherent contributions to the cotunneling current. We have measured $G_{\rm sd}$ as a function of B at the crossing point of lines a and b in Fig. 1(b) for a number of dc source-drain voltages. Two of these are displayed in

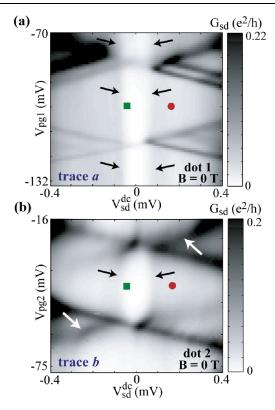


FIG. 2 (color online). (a) Differential conductance is measured as a function of dc source-drain voltage along trace a in Fig. 1(b). An inelastic onset independent of the electron number of dot 1 is superposed on the Coulomb diamonds. (b) Differential conductance is measured as a function of bias voltage along trace b in Fig. 1(b). The inelastic onset can be linked to an excited state of dot 2.

Fig. 3(a). The lower trace corresponds to low dc bias voltage as marked by a square in Fig. 2. AB oscillations with a maximum at zero *B* and a period of 22 mT are observed confirming a phase-coherent contribution to the elastic cotunneling current.

The upper trace in Fig. 3(a) taken at higher dc bias voltage [dot in Fig. 2] involves inelastic cotunneling through dot 2. Also in this case AB oscillations are observed, but show a minimum at B=0. We find either maxima or minima at B=0, i.e., phase rigidity, for all investigated source-drain voltages (see below), in contrast to non-Coulomb-blockaded systems [11]. It is evident from the data that the participation of the inelastic cotunneling process does not hamper the occurrence of quantum interference. We emphasize that $G_{\rm sd}$ does not detect the total (energy integrated) dc current, but only a small (compared to temperature) energy window around the chemical potentials in source and drain.

We analyze the data following Ref. [12] by splitting the measured $G_{\rm sd}(B)$ into three additive contributions: a smoothly varying background conductance $G_{\rm bg}(B,V_{\rm sd})$, the coherent AB contribution $G_{\rm AB}(B,V_{\rm sd})$, and a contribution with fluctuations much faster than the AB period. In

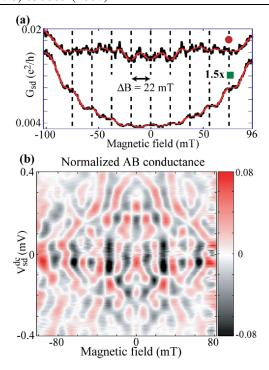


FIG. 3 (color online). (a) B dependence of the differential conductance for gate voltages set to the center of the hexagon in Fig. 1(b). Bottom trace: low dc bias voltage (square, c.f. Fig. 2); top trace: high dc bias voltage (dot). (b) Normalized AB conductance $g_{AB}(B, V_{bias})$.

Fig. 3(a) we have plotted $G_{\rm bg} + G_{\rm AB}$ (smooth, gray) on top of the measured $G_{\rm sd}$ traces (ragged, black). Small conductance fluctuations beyond the AB frequency that may arise due to interference effects in the contacts outside the system are filtered out with this procedure.

Figure 3(b) displays the normalized AB conductance $g_{AB}(B, V_{sd}) = G_{AB}(B, V_{sd})/G_{bg}(B, V_{sd}) - 1$. This quantity can take values in the interval [-1, 1] and, evaluated at an AB maximum or minimum, its modulus is related to the visibility of the AB oscillations. The visibility found in the measurement is always less than 0.1, a value comparable to other experiments [2,12], but significantly lower than that observed in Ref. [4] where the tunnel coupling between the QDs was significant.

At zero magnetic field, g_{AB} in Fig. 3(b) shows either maxima or minima [see also Fig. 3(a)]. Figure 4(c) shows $\varphi(B=0)$ of the oscillations as determined from a fit of $a\cos(\omega_{AB}B+\varphi)$ to the data around B=0, with amplitude a and phase φ being fitting parameters, and $\omega_{AB}=2\pi BA/\phi_0$ (A is the ring area). Several phase jumps between the two values 0 and π are observed which correspondingly appear in Fig. 3(b) with changing V_{sd} . The generalized Onsager symmetries imposed on the two-terminal measurement restrict the AB phase only at B=0 and at low bias to be either zero or π [11]. The measurement shows that φ in our system is at B=0 very close to 0 or π even in the nonlinear regime.

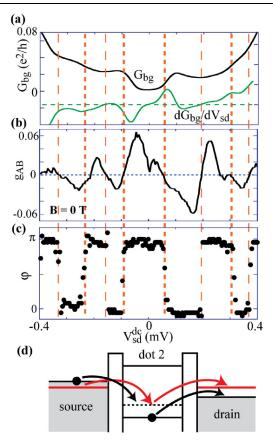


FIG. 4 (color online). (a) Differential conductance and its derivative averaged over one AB period around zero magnetic field as a function of dc source-drain voltage. (b) Normalized amplitude of the AB oscillation at B=0 as a function of source-drain bias. (c) AB phase at B=0. (d) Schematic of elastic cotunneling transport through dot 2 triggered at the inelastic onset.

Figures 4(a)-4(c) relate $G_{\rm bg}(B=0,V_{\rm sd}),~g_{\rm AB}(B=0,V_{\rm sd}),$ and $\varphi(B=0,V_{\rm sd}).~G_{\rm bg}$ in Fig. 4(a) shows an elastic cotunneling contribution at low bias and an inelastic cotunneling onset slightly below $|V_{\rm sd}|=0.1~{\rm V}.$ Additional weaker shoulders in $G_{\rm bg}$ can be well detected as extrema in the derivative of $G_{\rm bg}$ shown in the same plot.

Whenever $g_{AB}(B=0,V_{sd})$ in Fig. 4(b) crosses zero, the phase in Fig. 4(c) jumps rather abruptly between 0 and π . The dashed vertical lines in Figs. 4(a)-4(c) indicate that a correlation exists between some of these phase jumps and the inelastic cotunneling shoulders in G_{bg} . At small V_{sd} there is an AB maximum ($\varphi=\pi$), but the phase jumps to 0 at the first inelastic onset for both polarities. The AB phase jumps back to π (AB maximum) at further increased $|V_{sd}|$. Another phase jump is observed at the second inelastic onset at about $|V_{sd}|=0.3$ meV. Again, φ jumps back by increasing $|V_{sd}|$ further. Summarizing, we find the same AB phase for each of the two inelastic onsets with different AB phases in between. We interpret each of the shoulders in G_{bg} as the onset of an inelastic cotunneling channel via a new excited state. A correlated phase jump

indicates that the coherent current contribution is dominated by this new channel. From measurements of the same sample in different regimes we can say that most inelastic cotunneling onsets lead to a π phase jump in the AB oscillations of the differential conductance, although there are occasional exceptions where no phase jump can be observed.

The experiment raises the question why quantum coherence is not impaired by the presence of inelastic cotunneling. Leaving dot 2 in an excited state after such a cotunneling event allows which-path detection. A possible scenario resolving this puzzle is shown in Fig. 4(d). An inelastic cotunneling process excites the dot and increases the occupation probability of the excited state. Starting from this state, coherent *elastic* cotunneling processes via the *excited* state in dot 2 can take place that interfere with elastic cotunneling processes through dot 1 and give rise to the observed AB oscillations.

For such processes to occur, a significant population of the excited state is required. The relaxation rate *from* the excited state to the ground state (by phonon emission or further inelastic electron tunneling) must be small compared to the rate bringing the QD from the ground to the excited state via inelastic cotunneling. Charge relaxation times in QDs have been measured to be of the order of 1–10 ns and attributed to acoustic phonon emission [13]. Relaxation times involving a spin-flip can be much longer [13,14]. Inelastic cotunneling relaxing the dot back to the ground state will have a similar time scale as the process exciting the dot.

Once the above condition is fulfilled, elastic cotunneling through the excited state can take place. We estimate its contribution to the differential conductance to be typically comparable to that of zero bias elastic cotunneling through the ground state and to the inelastic contributions. This discussion makes clear that the coherent contribution to the tunneling current probes the occupation probability of the excited QD state and thereby contains qualitative information about the ratios of inelastic relaxation and transport rates. The scenario proposed here is analogue to the cotunneling mediated transport through excited states in the Coulomb-blockade regime reported recently [15]. It can be particularly strong, if the excited state transition has a significantly stronger tunnel coupling to the leads than the ground state transition. This is supported by the fact that we did not find AB oscillations in the regime of weak interdot and weak dot-ring coupling.

Our experiment differs significantly from previous measurements addressing the electrostatic AB effect [16]. A recent experiment on an AB ring [17] was interpreted in terms of this prediction, and an experiment on a Mach-Zender interferometer obtained similar results [18]. Phenomenologically, these results show similar abrupt jumps by π in the AB phase and oscillations of the visibility with $V_{\rm sd}$. An important property of our structure is

the presence of the two quantum dots with discrete levels, which allows only cotunneling currents to flow. The close relation of some phase jumps to the addition of transport channels through one of the two dots is unlikely to occur by chance as a result of the electrostatic AB effect.

In conclusion, we have shown that the measurement of the coherent contribution to the cotunneling current in an Aharonov-Bohm interference experiment can be used to detect coherent elastic cotunneling processes on a background of other inelastic processes. This coherent current contribution contains qualitative information about the occupation probability of the involved excited dot state and ratios of transport and relaxation rates. The results give a new perspective on inelastic cotunneling onsets. The measurement technique can be employed for further studies of coherent tunneling and interference involving quantum dots.

We thank Y. Meir and J. König for valuable discussions and appreciate financial support from the Swiss National Science Foundation (Schweizerischer Nationalfonds).

- [1] L. P. Kouwenhoven *et al.*, in *Mesoscopic Electron Transport*, edited by L. P. Kouwenhoven, G. Schön, and L. L. Sohn, NATO Advanced Study Institute, Ser. E. Vol. 345 (Kluwer, Dordrecht, 1997), pp. 105–214.
- [2] A. Yacoby, M. Heiblum, D. Mahalu, and H. Shtrikman, Phys. Rev. Lett. 74, 4047 (1995).
- [3] D. V. Averin and Yu. V. Nazarov, in *Single Charge Tunneling: Coulomb Blockade Phenomena in Nano-structures*, edited by H. Grabert and M. H. Devoret (Plenum Press and NATO Scientific Affairs Division, New York, 1992), p. 217.
- [4] M. Sigrist et al., Phys. Rev. Lett. 96, 036804 (2006).
- [5] S. De Franceschi et al., Phys. Rev. Lett. 86, 878 (2001).
- [6] A. Kogan et al., Phys. Rev. Lett. 93, 166602 (2004).
- [7] D. M. Zumbuhl *et al.*, Phys. Rev. Lett. **93**, 256801 (2004).
- [8] M. Sigrist et al., Appl. Phys. Lett. 85, 3558 (2004).
- [9] A. W. Holleitner *et al.*, Phys. Rev. Lett. **87**, 256802 (2001).
- [10] T. Hatano *et al.*, Phys. Rev. Lett. **93**, 066806 (2004); M. C. Rogge *et al.*, Appl. Phys. Lett. **83**, 1163 (2003).
- [11] R. Leturcq, D. Sanchez, G. Götz, T. Ihn, K. Ensslin, D. C. Driscoll, and A. C. Gossard, Phys. Rev. Lett. 96, 126801 (2006).
- [12] M. Sigrist et al., Phys. Rev. Lett. 93, 066802 (2004).
- [13] T. Fujisawa, D. G. Austing, Y. Tokura, Y. Hirayama, and S. Tarucha, Nature (London) **419**, 278 (2002).
- [14] R. Hanson et al., Phys. Rev. Lett. 94, 196802 (2005).
- [15] R. Schleser, T. Ihn, E. Ruh, K. Ensslin, M. Tews, D. Pfannkuche, D. C. Driscoll, and A. C. Gossard, Phys. Rev. Lett. 94, 206805 (2005).
- [16] Y. V. Nazarov, Phys. Rev. B 47, 2768 (1993).
- [17] W. G. van der Wiel, Y. V. Nazarov, S. de Franceschi, T. Fujisawa, J. Elzerman, E. W. G. M. Huizeling, S. Tarucha, and L. P. Kouwenhoven, Phys. Rev. B **67**, 033307 (2003).
- [18] I. Neder, M. Heiblum, Y. Levinson, D. Mahalu, and V. Umansky, Phys. Rev. Lett. 96, 016804 (2006).